

#### Acoustic work areas

Den is a range of acoustic work areas created to make public spaces private. The environment we work in has to facilitate both the privacy needed to concentrate and the space needed to collaborate. Large open spaces with shared working areas create lively exciting environments, which cultivate greater collaboration. But what happens when you need a quiet area? Den reduces visual and acoustic distraction; it is about creating the most effective environment for you to work happily and efficiently.

Den's unique junction system enables numerous configurations to be constructed with shared components, unlike other acoustic workstations which extend their configurations by placing stand-alone units back-to-back. This modular design ensures an economical construction, which can be easily extended and reconfigured to suit your changing needs.

#### Den Sit/Stand

Den Booth is also offered with an electrically controlled sit/ stand desk to ensure that you change your working position to aid health and wellbeing.









n.Cube Den.l

#### What the experts say...

The sound absorption provided by the Den screen prevents sound from being reflected off its surface, as it is with typical non-acoustic desk screens. These screens also provide a degree of sound attenuation, thereby playing a role in reducing the distraction distance in offices, creating a more comfortable acoustic environment.

#### *Features*

8 styles with an array of accessories

Acoustic panels

Unique junction system with shared components for economical construction

Designed to allow numerous configurations and reconfigurations including bespoke specials

Plain and quilted fabrics

Silver or black trim line

Worktops in a variety of finishes with a matching or contrasting edge

Worktop sizes of 43mm, 25mm and chamfered 12mm

Soft seating options

Full selection of lighting, power and connectivity options Electrically operated sit/stand desk available in the Den Booth with Linak push button control

Den canopy with light available on Den Diner and Den Booth

98% recyclable

5 year warranty

















<sup>\*</sup>Visual and acoustic privacy dependent on height of screen.

# Configurations





### **Den.**Honeycomb

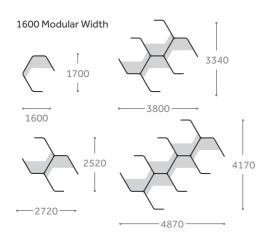
| Worksurface options          | Height options                        |
|------------------------------|---------------------------------------|
| 43mm                         | 1200mm                                |
| 25mm                         | 1350mm                                |
| 12mm Chamfered               | 1500mm                                |
| Colours with matching edging | Modular width options                 |
| Maple                        | 1600mm                                |
| White                        | 1950mm                                |
| Cherry                       |                                       |
| Walnut                       | A full range of data and power option |
| Oak                          | is available                          |
|                              |                                       |
| Contrasting edging           |                                       |

#### Example configurations (mm)

#### 1950 Modular Width



Ply Black



### Den.Curve

| Curve options                | Contrasting edging             |
|------------------------------|--------------------------------|
| Seating                      | Ply                            |
|                              | Black                          |
| Worksurface options          |                                |
| <i>J</i> 1                   | Height options                 |
| 43mm                         |                                |
| 25mm                         | 1200mm                         |
| 12mm Chamfered               | 1350mm                         |
|                              | 1500mm                         |
| Colours with matching edging |                                |
| 0 0 0                        | Modular width options          |
| Maple                        |                                |
| White                        | Single 1440mm                  |
| Cherry                       | Double 2825mm                  |
| Walnut                       |                                |
| Oak                          | A full range of data and power |
|                              | options is available           |

# Example configurations (mm)

#### Double unit



Single unit



**---1440 ---**

1025



# **Den.**ZigZag

| ZigZag options               | Contrasting edging             |
|------------------------------|--------------------------------|
| Seating                      | Ply                            |
|                              | Black                          |
| Worksurface options          |                                |
| Straight or round corner     | Height options                 |
| 43mm                         |                                |
| 25mm                         | 1200mm                         |
| 12mm Chamfered               | 1350mm                         |
|                              | 1500mm                         |
| Colours with matching edging | Modular width options          |
| Maple                        | 1170mm                         |
| White                        | 1450mm                         |
| Cherry                       |                                |
| Walnut                       | A full range of data and power |
| Oak                          | options is available           |

### Example configurations (mm)

#### 1170 Modular Width

| $\wedge$       | 620 |
|----------------|-----|
| <b>-1170 -</b> |     |







---2260----









# Den.Spoke

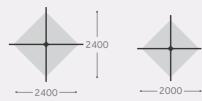
| Worksurface options   | Contrasting edging             |
|-----------------------|--------------------------------|
| 43mm                  | Ply                            |
| 25mm                  | Black                          |
| 12mm Chamfered        |                                |
|                       | Height options                 |
| Colours with matching |                                |
| edging                | 1200mm                         |
| 8 8                   | 1350mm                         |
| Maple                 | 1500mm                         |
| White                 |                                |
| Cherry                | A full range of data and power |
| Walnut                | options is available           |
| Oak                   |                                |

# Example configurations (mm)

#### Den.Spoke 120



#### Den.Spoke 90



Configurations

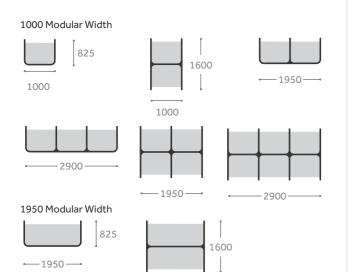




#### Den.Booth

| Booth options                      | Contrasting edging                                 |
|------------------------------------|--|
| Seating - single or double         | Ply  |
| Seating arms                       | Black  |
| Light diffuser acoustic panel      |  |
| Canopy with light                  | Height options                                     |
| Wardrobe rail with shelf           | 8 1  |
| Sit / Stand option with Linak push | 1200mm   |
| button control                     | 1350mm   |
|                                    | 2100mm   |
| Worksurface options                |  |
|                                    | Modular width options                              |
| 43mm                               |  |
| 25mm                               | 1000mm   |
| 12mm Chamfered                     | 1200mm   |
|                                    | 1950mm   |
| Colours with matching edging       |  |
|                                    | Modular depth options                              |
| Maple                              |  |
| White                              | 825mm  |
| Cherry                             | 1225mm   |
| Walnut                             |  |
| Oak                                | A full range of data and power option is available |

### Example configurations (mm)



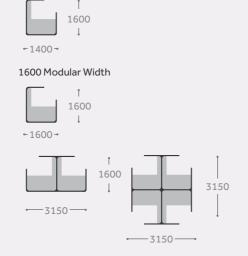
**---**1950 **---**

#### Den.Cube

| 43mm                         | 1200mm                                |
|------------------------------|---------------------------------------|
| 25mm                         | 1350mm                                |
| 12mm Chamfered               | 1500mm                                |
| Colours with matching edging | Modular width options                 |
| Maple                        | 1400mm                                |
| White                        | 1600mm                                |
| Cherry                       |                                       |
| Walnut                       | A full range of data and power option |
| Oak                          | is available                          |
| Contrasting edging           |                                       |

#### Example configurations (mm)

1400 Modular Width






# Den.Dining

| Diner options                | Contrasting edging                     |
|------------------------------|--|
| Seating                      | Ply                                    |
| Seating arms                 | Black                                  |
| Canopy with light            |  |
| Table-top options            | Height options                         |
|                              | 1200mm                                 |
| 25mm                         | 1350mm                                 |
| 12mm Chamfered               | 1500mm                                 |
|                              | 1800mm                                 |
| Colours with matching edging |  |
|                              | Modular depth options                  |
| Maple                        |  |
| White                        | 1650mm                                 |
| Cherry                       | 2050mm                                 |
| Walnut                       |  |
| Oak                          | A full range of data and power options |
|                              | is available                           |

# Den.Panel

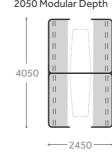


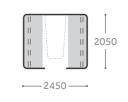
### Example configurations (mm)



2050 Modular Depth

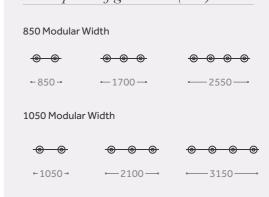
---2450----





-4850-


#### Example configurations (mm)



Specials

The joy of creating such a flexible system is that we can create a Den to match your specific needs. The Den team will be delighted to help you and can provide a free 2D and 3D space planning service and a detailed quotation.







# Den.

Accessories



<sup>\*</sup> Stabilising feet are only required for Den. Panel or shell configurations
Fabric options in Camira Blazer, Blazer Lite, Blazer Quilt and Lucia
Please see our Den pricelist for full details