

# COMPLETE BUILDING PLASTICS RANGE

Look inside -

Roofline, Architraves and Trims, Embossed Cladding, Shiplap, Composite Claddings, Window boards, Rainwater, Rooftiles, Shower Panels and more...



# **QUALITY YOU CAN FEEL**

As a leading supplier of cutting-edge, intelligently-designed products, Deeplas is at the forefront of design and innovation.

We offer multi-product solutions for every part of the home, as well as a unique colour collection for each system and profile, which means there's a shade to fit even the most demanding installation.

The Deeplas range allows extensive choice and solutions from the world's premier manufacturer. With high resistance to today's climate and lifestyle, you can be sure of a sound investment.

## **EXTERIOR**

An aesthetically pleasing collection of roofline accessories and cladding can enhance any property and add value and style.



## **INTERIOR**

PVC-U Skirting and Architrave products are low maintenance and offer great value.




## **STYLE**

Innovative design and technical excellence combine in cutting-edge products with lasting appeal.



## **INNOVATIVE**

Deeplas only manufactures the highest quality products. Our calcium organic, dense PVC-U extrusions guarantee robust, attractive, long-life performance.



# **CONTENTS**

**ROOFLINE** 

Fascia Boards	11
Capping Boards	17
Soffit Boards	23
Ventilation	27
Pins and Fixings	28
CLADDING	30
Shiplap Cladding	32
Tongue & Groove Cladding	34
Embossed Cladding	35
Coastline Composite Cladding	38
Twinson Flat 167 Cladding	44
Twinson Open 83 Cladding	46
·	
INTERIOR PRODUCTS	48
Roomline	49
Architraves and Skirting	53
WINDOW ACCESSORIES	56
Window Trims	57
Window Boards	61
Angles	64
,,6,00	0.
INTERNAL PANELS	66
INTERNAL PANELS	00
DOOF THES	
ROOF TILES	68
Slateskin	70
Envirotile	71
- A IN IN / A	
RAINWATER	76
Rainwater	77
SUPPORT LITERATURE	94
COLOUR OPTIONS	96



# skypod® range

The Skypod pitched lantern roof system enables you to create an eye-catching, contemporary feature that floods the interior of a property with natural light. It brings life and freshness to uninspiring flat-roofed buildings, and makes a stunning alternative to conventional conservatory roofs.

Skypod lantern roofs add height, light and volume to any living space. They are the perfect choice for a wide range of refurbishment, extension or new-build projects – including reception areas, classrooms, orangeries, kitchen-diners and garage conversions.

\* Centre Pane U-Value. Standard U Value is 1.2 centre pane. U-value is applicable to



















# equinox<sup>®</sup> SOLID TILED ROOF SOLUTIONS



#### The sustainable choice

The market-leading Equinox warm roof solid tiled solution is now also the sustainable choice. Paired with Envirotile, a precision manufactured recycled polymer tile system with excellent green credentials you have a solution with reduced environmental impact. The lightweight composition and interlocking fixing system means it is quicker and easier to install too.

#### Improved ventilation

Aluminium rafters in the lightweight roof have been separated from the 18mm OSB timber deck to increase the air gap, providing a clean flow of air through the roof system.

The enhanced ventilation of the system allows the roof to breathe adequately reducing the risk of any condensation.

#### **Energy efficiency**

New high performance styrene helps boost overall roof energy efficiency and thermal insulation to keep the room below comfortable enough to use at any time of the year.

#### Structural strength

Upgraded boarding in the roof system sandwich increases overall strength to allow larger areas without risk of sagging.



## SAVE TIME

- ➤ Quicker & easier installation Easy and quick installation in just 2 days\*.
- Quotes & amends in under an hour

  We aim to get quotes and amends back to you within
  the bour
- ► Flexible lead times to suit you

  Tell us when you need it and it will be there. Average delivery time of under 5 days.



## **SAVE HASSLE**

- On-site support for peace of mind
  Our Qualified Engineers can assist with surveys and on-site installation training.
- ► Leading technical support

  A dedicated support network to assist you throughout the process.
- ▶ Roofs delivered on time in full

  Last year over 99% of our roofs were delivered on time in full to our customers.

For more information, please call 0800 988 7307

6

<sup>\*</sup> Watertight on day one. With full internal fit-out projects complete in 4-5 days

# equinox®

**STYLE & COLOUR OPTIONS** 



Smart sustainable roofing solutions that protect homes and the planet

## **ENVIROTILE SLATE**

Recycled polymer lightweight roof tile with an interlocking system that makes your job easier.







**DARK BROWN** 

**SLATE GREY** 

**ANTHRACITE GREY** 





CHOICE OF TILES & **COLOURS** 

> **MULTI-LAYERED ROOF DESIGN**

**FIXED PITCH** 15°& 25°

VARIABLE PITCH

**FULLY VENTILATED ROOF SYSTEM** 

## 10-year guarantee

Equinox roofs are guaranteed for ten years\*, so you can give your customers the assurance of a robust, well-designed, precision-made product that's built to last - manufactured by the UK's leading PVC-U specialist.

SlateSkin GRP sheet tiles offer a 25-year product guarantee\*. Steel tiles offer a guarantee of 40-years\* and composite slate tiles carry BBA certification and a guarantee of 40-years\*.

\*Provided the tiles and accessories are fitted correctly

#### **FASCIA COLOURS**



CHARTWELL GREEN

**GUTTERING COLOURS** 

CLAY



ANTHRACITE GREY



on extended lead times

**ENVIROTILE** 

Recycled polymer lightweight roof tile with an interlocking system that makes your job easier.

from lightweight steel in a choice of colours.



STEEL TILES

CHARCOAL ANTIQUE RED





High-quality steel tiles come as standard, and are made

#### **COMPOSITE SLATE TILES**

Made from a recyclable mix of limestone and polypropylene, composite tiles offer traditional looks without risk of shattering, fading, warping or cracking.











#### SLATESKIN TILE SHEET

This composite tile sheet is precision-engineered for enhanced performance, available in 6m, 4m or 2m wide sheets.



SLATE GREY

<sup>†</sup> Pitches under 15° are only possible on Lean-to roofs

For more information, please call 0800 988 7307



## **FASCIA BOARDS**

Designed for low-maintenance and long-life performance

- Available in three styles:
   Square Edge, Ogee and Bullnose to suit different architectural styles
- Strong and robust, and can be fixed directly to rafters
- Manufactured from leadfree calcium organic PVC-U compound – for minimal environmental impact
- Quality assured BBA,
   CSTB accredited and BSI
   Kitemarked product



## **Square Edge Fascia Board**

# **Square Edge Fascia Board** 16mm

Square Edge fascia boards are ideal for new build and renovation projects



Code	Size	Length	Pack qty	Colours available
P1186	150mm x 16mm	5m	2	Deeplas White, Golden Oak, Rosewood, Black Ash, Cream, Anthracite Grey
P1187	175mm x 16mm	5m	2	Deeplas White, Golden Oak, Rosewood, Black Ash, Anthracite Grey, Agate Grey, Chartwell Green <sup>†</sup> , Anthracite Grey Smooth <sup>†</sup> , Slate Grey Smooth <sup>†</sup> , Cream <sup>†</sup> , Irish Oak <sup>†</sup> , White Ash <sup>†</sup> , Moondust Grey <sup>†</sup>
P1188	200mm x 16mm	5m	2	Deeplas White, Golden Oak, Rosewood, Black Ash, Cream, Anthracite Grey, Chartwell Green <sup>†</sup>
P1189	225mm x 16mm	5m	2	Deeplas White, Golden Oak, Rosewood, Black Ash, Anthracite Grey, Cream <sup>†</sup>
P1190	250mm x 16mm	5m	2	Deeplas White, Golden Oak, Rosewood, Black Ash, Agate Grey, Cream, Anthracite Grey, Anthracite Grey Smooth <sup>†</sup> , Irish Oak <sup>†</sup> , Slate Grey Smooth <sup>†</sup> , Chartwell Green <sup>†</sup> , White Ash <sup>†</sup> , Moondust Grey <sup>†</sup>
P1168	300mm x 16mm	5m	1	Deeplas White, Golden Oak, Rosewood, Black Ash, Anthracite Grey, Cream <sup>†</sup>
P1191*	404mm x 16mm	5m	1	Deeplas White, Golden Oak, Rosewood, Black Ash, Cream, Agate Grey, Anthracite grey, Anthracite Grey Smooth <sup>†</sup> , Slate Grey Smooth <sup>†</sup> , Mahogany <sup>†</sup> , Irish Oak <sup>†</sup> , Chartwell Green <sup>†</sup> , White Ash <sup>†</sup> , Moondust Grey <sup>†</sup>


<sup>\*</sup> Please note: This product is double-ended





## **Square Edge Fascia Board Accessories**

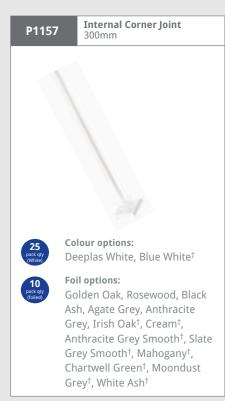



Foil options:
Golden Oak, Rosewood, Black
Ash, Cream, Agate Grey,
Anthracite Grey, Irish Oak,
Mahogany, Chartwell Green<sup>†</sup>,
Anthracite Grey Smooth<sup>†</sup>, Slate
Grey Smooth<sup>†</sup>, Moondust Grey<sup>†</sup>,
White Ash<sup>†</sup>











## **Ogee Fascia Board**

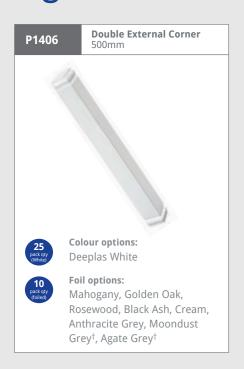
# **Ogee Fascia Board** 16mm Decorative ogee fascia boards are ideal for new build and renovation projects **Colours available** Length

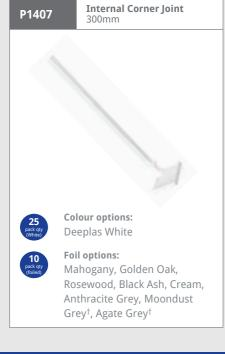
Code	3126	Length	qty	Colours available
P1192	150mm x 16mm	5m	2	Deeplas White
P1193	175mm x 16mm	5m	2	Deeplas White
P1194	200mm x 16mm	5m	2	Deeplas White
P1195	225mm x 16mm	5m	2	Deeplas White, Rosewood <sup>†</sup> , Black Ash <sup>†</sup>
P1196	250mm x 16mm	5m	2	Deeplas White
P1169	300mm x 16mm	5m	1	Deeplas White
P1197*	404mm x 16mm	5m	1	Deeplas White, Rosewood <sup>†</sup> , Black Ash, Anthracite Grey, Golden Oak <sup>†</sup>

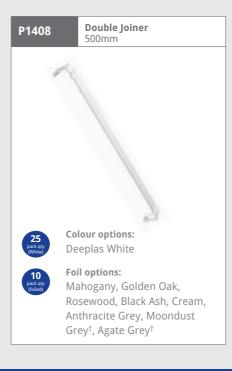
Standard Ogee Fascia Board

Double-Ended Ogee Fascia Board

## **Ogee Fascia Board Accessories**







## **Bullnose Fascia Board**

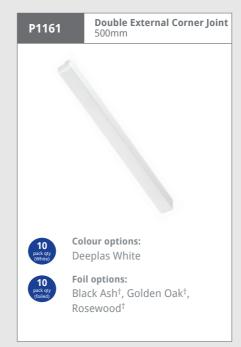
## **Bullnose Fascia Board** 18mm Curved bullnose fascia boards are ideal for new build and

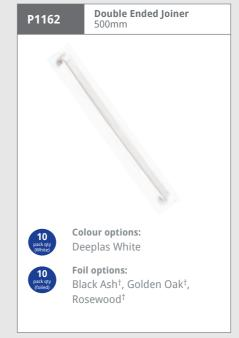
renovation projects



Code	Size	Length	Pack qty	Colours available
P1260	150mm x 18mm	5m	2	Deeplas White, Golden Oak
P1261	175mm x 18mm	5m	2	Deeplas White
				Deeplas White, Rosewood <sup>†</sup>
	225mm x 18mm			Deeplas White
P1264	250mm x 18mm	5m	2	
	404mm x 18mm			

## **Bullnose Fascia Board Accessories**







†Please note: This is a made-to-order colour

†Please note: This is a made-to-order colour


<sup>\*</sup> Please note: This product is double-ended

## **FASCIA BOARDS**

## Flat Fascia Board

## **Flat Fascia Board** 16mm

A simpler alternative to standard fascia boards, and ideal for flat roofs and barge boards



Code	Size	Length	Pack qty	Colours available	
P1106	150mm x 16mm	5m	2	Deeplas White	
P1105	175mm x 16mm	5m	2	Deeplas White	
P1104	200mm x 16mm	5m	2	Deeplas White, Anthracite <sup>†</sup> , Black Ash <sup>†</sup>	
P1103	225mm x 16mm	5m	2	Deeplas White, Anthracite <sup>†</sup>	
P1102	250mm x 16mm	5m	2	Deeplas White, Anthracite <sup>†</sup> , Black Ash <sup>†</sup>	
P1101	300mm x 16mm	5m	2	Deeplas White	
P1100	400mm x 16mm	5m	1	Deeplas White	

## **CAPPING BOARDS**

Easy to fit directly over existing timber fascias

- Available in different styles to suit different architectural styles
- Premium-quality, dense extrusions – for a robust, straight-edged roofline that retains its shape
- Manufactured from lead-free calcium organic PVC-U compound – for minimal environmental impact
- Designed for low-maintenance, long-life performance
- Quality assured BBA,
   CSTB accredited and BSI
   kitemarked product

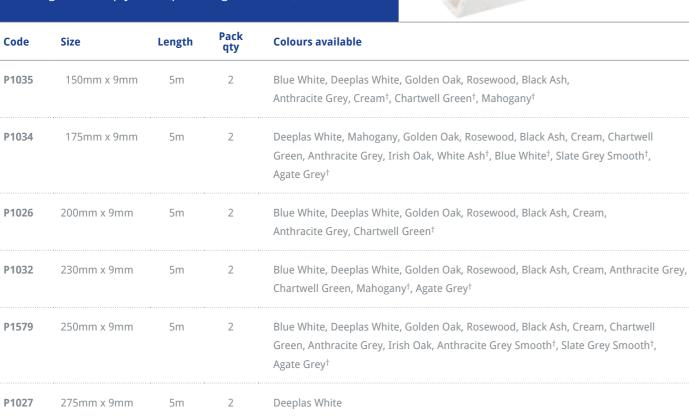


- 16 17

## **Square Edge Capping Board**

# **Square Edge Capping Board** 9mm

Stylish capping board designed for direct fixing to existing fascia or plywood (providing it is sound)





Chartwell Green<sup>†</sup>

Deeplas White, Golden Oak, Rosewood, Black Ash, Anthracite Grey

Deeplas White, Golden Oak, Rosewood, Black Ash, Anthracite Grey, Mahogany, Irish

Oak<sup>†</sup>, Blue White<sup>†</sup>, Anthracite Grey Smooth<sup>†</sup>, Slate Grey Smooth<sup>†</sup>, Agate Grey<sup>†</sup>, Cream<sup>†</sup>,

## **Square Edge Capping Board Accessories**




Agate Grey Anthracite Grey,

Chartwell Green<sup>†</sup>, Smooth<sup>†</sup>,

Grey<sup>†</sup>, White Ash<sup>†</sup>

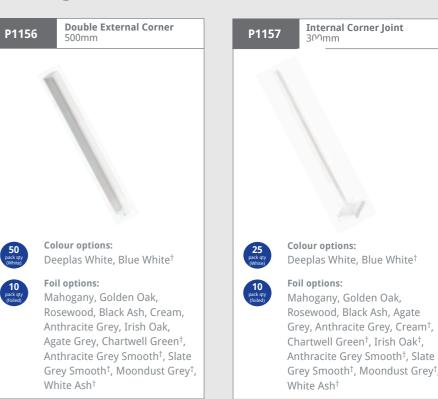
Slate Grey Smooth<sup>†</sup>, Moondust

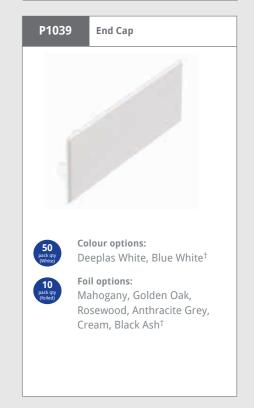




**Corner Joint** 

P1159





P1031

P1030

300mm x 9mm

400mm x 9mm

5m

Golden Oak, Rosewood, Black

Ash, Anthracite Grey

## **CAPPING BOARDS**

## **Ogee Capping Board**

## **Ogee Capping Board** 9mm


Decorative Ogee Capping Boards are designed for direct fixing to existing fascia or plywood (providing it is sound)

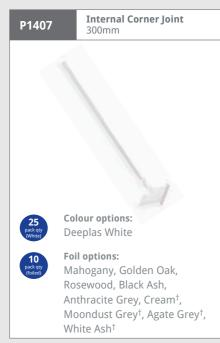


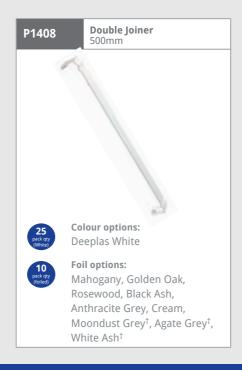
Code	Size	Length	Pack qty	Colours available	
P1400	150mm x 9mm	5m	2	Deeplas White	
P1401	175mm x 9mm	5m	2	Deeplas White, Mahogany, Golden Oak, Rosewood, Black Ash, Anthracite Grey, Cream <sup>†</sup> , Moondust Grey <sup>†</sup> , Agate Grey <sup>†</sup> , White Ash <sup>†</sup>	
P1402	200mm x 9mm	5m	2	Deeplas White, Mahogany, Golden Oak, Black Ash, Anthracite Grey	
P1403	225mm x 9mm	5m	2	Deeplas White, Mahogany, Golden Oak, Rosewood, Black Ash, Cream, Anthracite Grey Moondust Grey <sup>†</sup> , Agate Grey <sup>†</sup> , White Ash <sup>†</sup>	
P1404	300mm x 9mm	5m	2	Deeplas White	
P1405*	400mm x 9mm	5m	1	Deeplas White, Mahogany, Golden Oak, Rosewood, Black Ash, Anthracite Grey, Cream <sup>†</sup> , Moondust Grey <sup>†</sup> , Agate Grey <sup>†</sup> , White Ash <sup>†</sup>	

<sup>\*</sup> Please note: This product is double-ended

## **Ogee Capping Board Accessories**







## **Hockey Nose Renovation Board**

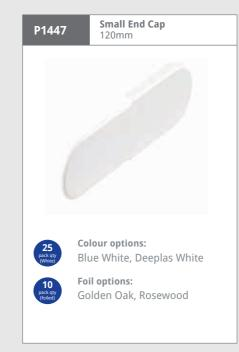
## **Hockey Nose Renovation Board** 8mm

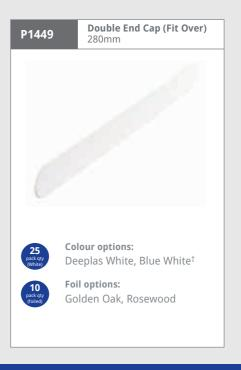


Code	Size	Length	Pack qty	Colours available
P1450	160mm x 8mm	5m	2	Blue White, Deeplas White, Golden Oak, Rosewood
P1451	180mm x 8mm	5m	2	Rosewood, Deeplas White, Golden Oak
P1452	210mm x 8mm	5m	2	Deeplas White
P1453	240mm x 8mm	5m	2	Blue White, Deeplas White, Golden Oak <sup>†</sup> , Rosewood <sup>†</sup>
P1454	260mm x 8mm	5m	2	Deeplas White, Blue White, White Ash <sup>†</sup>
P1455*	425mm x 8mm	5m	1	Deeplas White, Golden Oak <sup>†</sup> , Rosewood <sup>†</sup>

<sup>\*</sup> Please note: This product is double-ended

## **Hockey Nose Renovation Board Accessories**





†Please note: This is a made-to-order colour †Please note: This is a made-to-order colour

- 20



## **SOFFIT BOARDS**

Light and easy to handle, our cost-effective soffits offer a fast and efficient solution

- Available in 3 styles: flat, vented and tongue & groove
- Manufactured from our lead-free calcium organic
   PVC-U compound, Deeplas soffit boards have a minimal environmental impact
- Benefit from a low-maintenance design that's been manufactured to last



## **SOFFIT BOARDS**

## Flat Soffit Board

# **Flat Soffit Board** 9mm

Complete range of soffit boards are fully compatible with our fascia systems



Code	Size	Length	Pack qty	Colours available
P1043*	100mm x 9mm	5m	5	Deeplas White, Golden Oak, Rosewood, Black Ash, Anthracite Grey, Blue White <sup>†</sup> Cream <sup>†</sup>
P1045	125mm x 9mm	5m	4	Deeplas White
P1040*	150mm x 9mm	5m	5	Blue White, Deeplas White, Golden Oak, Rosewood, Black Ash, Cream, Chartwell Green, Anthracite Grey, Mahogany <sup>†</sup>
P1107	175mm x 9mm	5m	2	Deeplas White, White Ash, Golden Oak, Rosewood, Black Ash, Anthracite Grey, Agate Grey, Irish Oak <sup>†</sup> , Chartwell Green <sup>†</sup> , Anthracite Grey Smooth <sup>†</sup> , Slate Grey Smooth <sup>†</sup> , Cream <sup>†</sup> , Moondust Grey <sup>†</sup>
P1072	200mm x 9mm	5m	2	Deeplas White, Golden Oak, Rosewood, Black Ash, Anthracite Grey, Chartwell Green <sup>†</sup> , Agate Grey <sup>†</sup> , Cream <sup>†</sup>
P1041*	215mm x 9mm	5m	2	Blue White, Deeplas White, Golden Oak, Rosewood, Black Ash, Cream, Anthracite Grey
P1073	225mm x 9mm	5m	2	Deeplas White, Black Ash, Anthracite Grey, Golden Oak <sup>†</sup> , Rosewood <sup>†</sup> , Anteak <sup>†</sup> , Agate Grey <sup>†</sup>
P1074	250mm x 9mm	5m	2	Blue White, Deeplas White, Golden Oak, Rosewood, Black Ash, Cream, Anthracite Grey, Irish Oak, Agate Grey, Chartwell Green <sup>†</sup> , Anthracite Smooth <sup>†</sup> , Slate Grey Smooth <sup>†</sup> , Mahogany <sup>†</sup> , White Ash <sup>†</sup> , Moondust Grey <sup>†</sup>
P1042	300mm x 9mm	5m	2	Deeplas White, Golden Oak, Rosewood, Black Ash, Cream, Anthracite Grey, Blue White <sup>†</sup> , White Ash
P1075*	400mm x 9mm	5m	2	Deeplas White, Golden Oak, Rosewood, Black Ash, Anthracite Grey, Anthracite Grey Smooth <sup>†</sup> , Slate Grey Smooth <sup>‡</sup> , Agate Grey, Cream <sup>‡</sup> , White Ash <sup>‡</sup> , Moondust Grey <sup>‡</sup>
P1227	450mm x 9mm	5m	1	Deeplas White, Anthracite Grey
P1228	500mm x 9mm	5m	1	Deeplas White, Anthracite Grey, Rosewood <sup>†</sup> , Golden Oak <sup>†</sup>
P1229*	604mm x 9mm	5m	1	Deeplas White, Anthracite Grey, Golden Oak <sup>†</sup> , Rosewood, Black Ash, White Ash <sup>†</sup>

## Flat Vented Soffit Board

# **Flat Vented Soffit Board** 9mm



Code	Size	Length	Pack qty	Colours available
P1043 571	100mm x 9mm	5m	5	Deeplas White
P1040 571	150mm x 9mm	5m	5	Deeplas White, Black Ash
P1107 571	175mm x 9mm	5m	2	Deeplas White, Black Ash, Anthracite Grey
P1041 571	215mm x 9mm	5m	2	Deeplas White, Black Ash
P1074 571	250mm x 9mm	5m	2	Deeplas White, Black Ash, Anthracite Grey, Golden Oak <sup>†</sup> , Rosewood <sup>†</sup>
P1042 571	300mm x 9mm	5m	2	Deeplas White, Anthracite Grey, Rosewood <sup>†</sup> , Black Ash <sup>†</sup>
P1075 571	400mm x 9mm	5m	2	Deeplas White, Golden Oak <sup>†</sup> , Rosewood <sup>†</sup> , Black Ash <sup>†</sup>
P1227 571	450mm x 9mm	5m	1	Deeplas White
P1229 571	600mm x 9mm	5m	1	Deeplas White



†Please note: This is a made-to-order colour

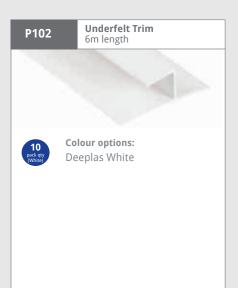
<sup>\*</sup> Please note: This product is double-ended

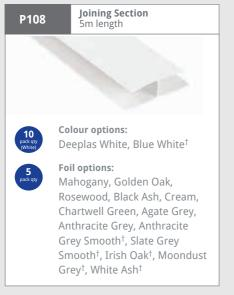
## **SOFFIT BOARDS**

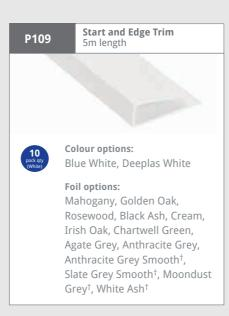
## **Vented Hollow Soffit Board**



## **Soffit Boards Trims**





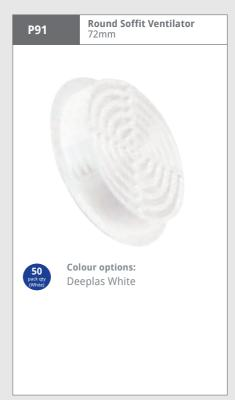


## **Hollow Soffit Board**

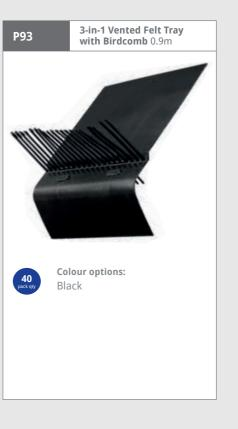


## **Ventilation Accessories**







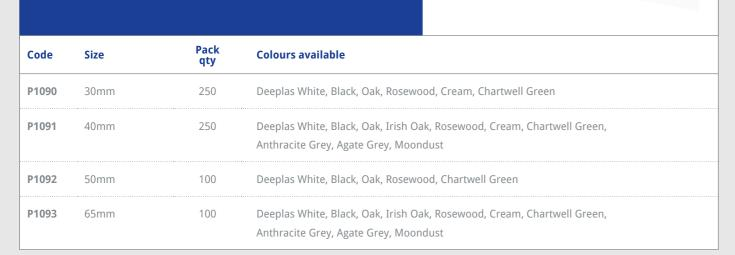


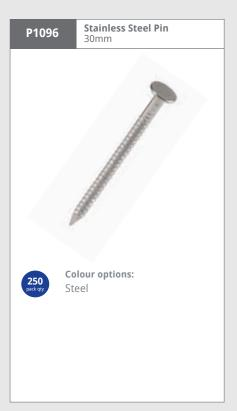
## **PINS AND FIXINGS**

## Pins and Fixings

## **PVC Headed Pins**

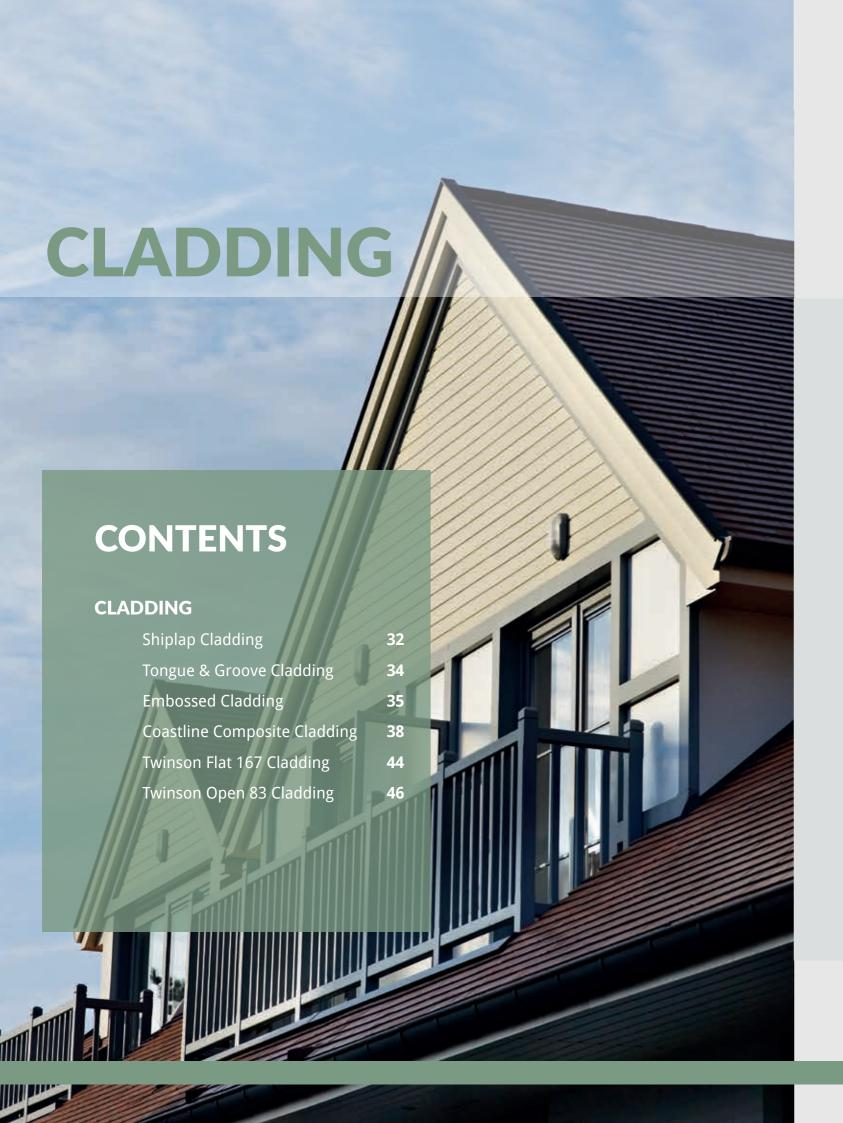
For a colour-matched fixing solution







For more information on the Oasis range visit deeplas.co.uk



## **CLADDING**

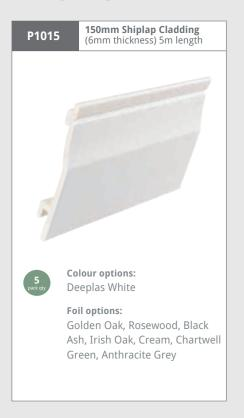
Weather-resistant, attractive, low-maintenance cladding

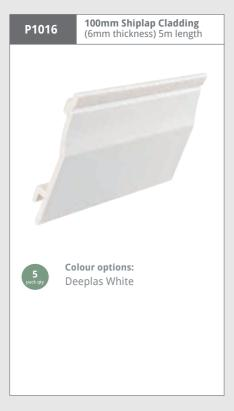
- Available in four styles:
   Coastline composite, tongue & groove, standard shiplap and embossed cladding
- Ideal for replacing rotting timber cladding or covering unsightly brickwork
- Offers better thermal insulation than brick, concrete or timber
- Full range of finishing PVC-U trims available

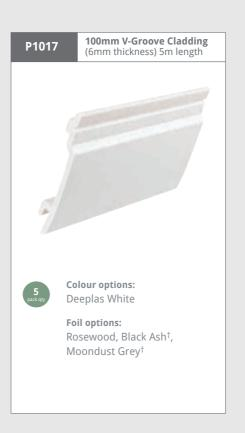


## **SHIPLAP CLADDING**

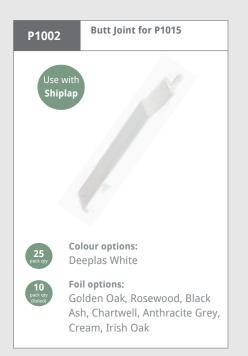
## **Shiplap Cladding**

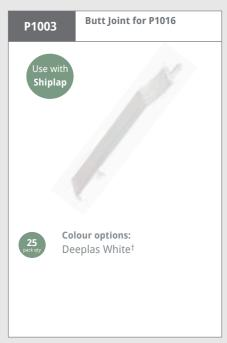






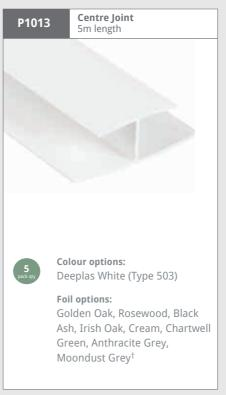
## **Shiplap Cladding Trims**

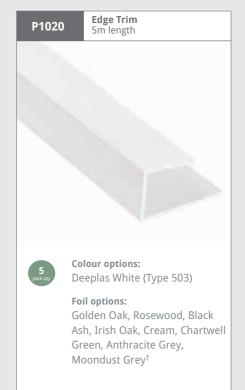




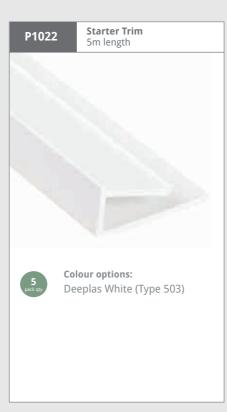


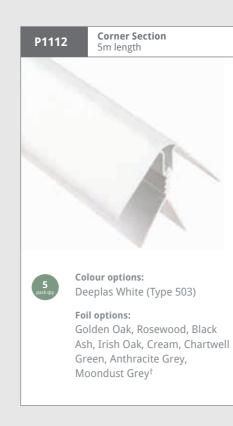
## **Shiplap Cladding Trims**

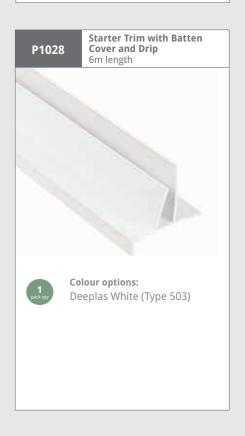










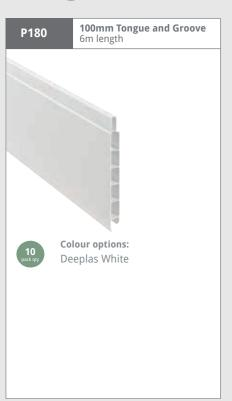


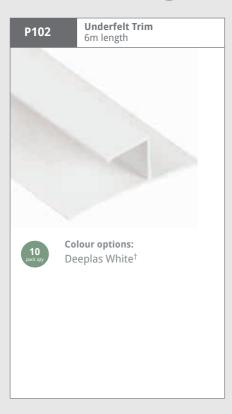
33

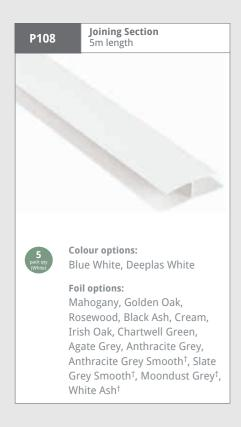
## **TONGUE & GROOVE CLADDING**

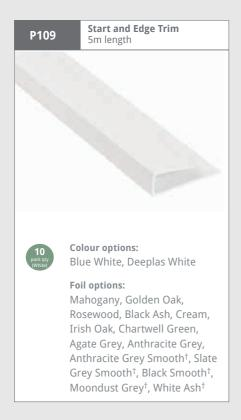
## **EMBOSSED CLADDING**

## **Tongue & Groove Cladding Board and Trims**

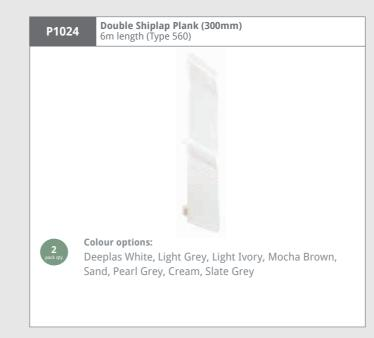




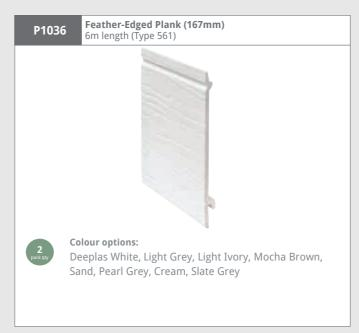




## **Embossed Cladding Board and Trims**











**DEEPLAS** 

WHITE





LIGHT GREY LIGHT IVORY



MOCHA



SAND



**PEARL GREY** 



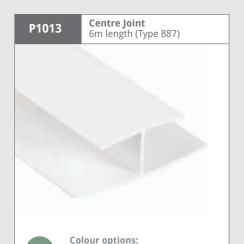


0096 - 0684 - CREAM SLATE GREY

<sup>†</sup>**Please note:** This is a made-to-order colour

## **EMBOSSED CLADDING**


## **Embossed Cladding Board Trims**



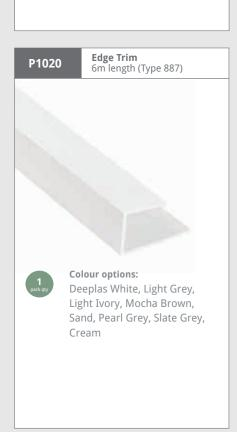
Deeplas White, Light Grey, Light


Ivory, Mocha Brown, Sand,

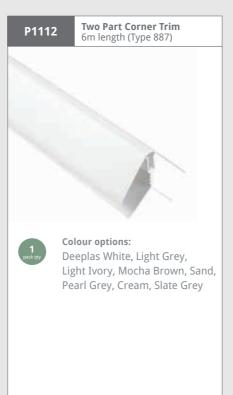
Pearl Grey, Cream, Slate Grey













Give your customers a chance to make more out of their garden with a bespoke **Garden Room**.

The range of Garden Rooms can be tailored to specific requirements, handmade to order and can be delivered within 8 weeks.

The **Steel Frame Garden Room**, in addition a choice of exterior finishes, comes with a completely insulated frame and the option to add an Interior Decor Pack to give an interior finish to suit your customer.



#### Price includes:

- ▶ Prefabricated SIP panel construction with a 15 year guarantee
- ▶ 12 sizes available 2 depths x 6 widths
- ▶ Zero maintenance PVC vertical cladding in 4 colours
- ▶ Real wood vertical cladding in 2 colours
- ▶ EPDM rubber roof
- ▶ Large PVCU sliding door in anthracite grey
- ► Canopy option available on all room sizes
- ▶ 1.2m additional storage option available
- ▶ Steel adjustable base as standard
- ▶ Internal fitted with OSB, optional plastered walls
- ▶ 4 internal spotlights, 1 switch and 3 double sockets
- ▶ Internal 2kw panel heater included as standard

# TIMBER FRAME AVAILABLE IN 6 SIZES

#### Price includes:

- ▶ EPDM rubber roof system
- ▶ PVC Patio or French Door and colour options
- ▶ Optional extra Bi-fold door
- ▶ Optional 600mm Corner PVC Window
- ▶ Composite Coastline Cladding in a choice of 6 colours
- ▶ External lights included
- ▶ 10 Year Guarantee

## **COASTLINE CLADDING**



# OUR BEST-SELLING COMPOSITE CLADDING, NOW AVAILABLE IN TWO STYLES

Coastline cladding is an innovative composite cladding system that lifts the appearance of any property and adds up to 10 years of guaranteed weatherproof performance.

Our horizontal range is extremely popular, but we're always looking for new ways to bring you and your customers better products and more choices. That's why we've expanded the range to include vertical cladding.

Our new vertical cladding range boasts all the same benefits as the horizontal range but allows for a sleek flush finish achieving a more modern look. And it's amazingly easy to work with and fit because it's lightweight, easier to lift and handle than cement boards, and needs no other trades on site to get the job done.

## Available in six New England colours



# Available in Vertical Horizontal

# Coastline Feather Edge Plank - Horizontal 203mm x 5mm x 5000mm

Code	Size	Length	Pack qty	Colours available
CL200	203mm x 5mm (167mm visible)	5m length	4	Anthracite Grey, Moondust Grey, Soft Green, Pigeon Blue, Taupe, Oyster White,

# Coastline Flush Finish Plank - Vertical 180mm x 5mm x 5000mm

Code	Size	Length	Pack qty	Colours available
CLV180	180mm x 5mm (148mm visible)	5m length	4	Anthracite Grey, Moondust Grey, Soft Green,



 $^{\circ}$  38  $^{\circ}$  39

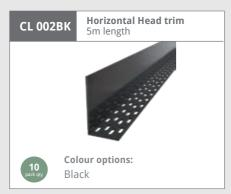
# **COASTLINE COMPOSITE CLADDING**













### Key components

Ventilation trims must be used for both systems to increase air circulation and avoid issues with condensation, heat build-up and drainage.







40

## Horizontal Coastline accessories







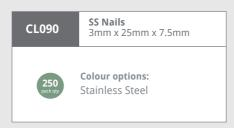














## **Vertical Coastline accessories**








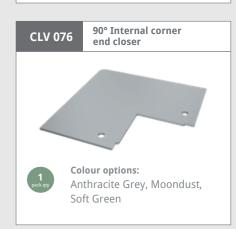




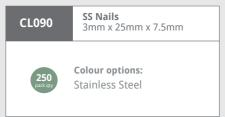












All products must be fitted in line with the installation instructions, including the use of specified products - Failure to do so would invalidate any guarantee for the product.

-42

## **TWINSON FLAT 167 CLADDING**








## **Twinson Premium Cladding Board Trims**







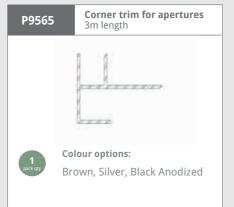
## **Twinson Premium Cladding Board Trims**

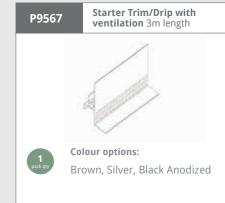


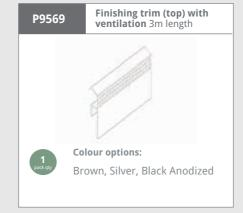


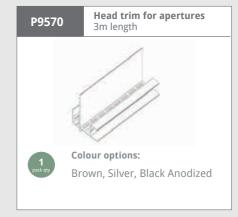




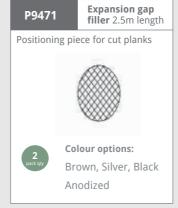




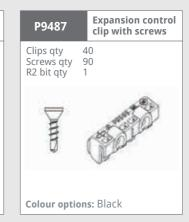














## **TWINSON OPEN 83 CLADDING**






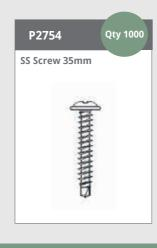





## Fast Open 83 Fixings









# COMPOSITE FENCING FROM DEEPLAS



## A QUICK AND EASY SOLUTION

The unique finish of composite fencing will add beauty and complement a gardens' natural surroundings. These incredibly light fencing panels are incredibly strong, making general handling and transportation easy.

Environmentally friendly, our composite fencing is manufactured from 75% recycled materials with a composite skin. You can be assured that you are protecting the world's natural resources and helping the environment.

#### BENEFITS OF COMPOSITE FENCING







#### **SEE THE TRANSFORMATION**



#### **COLOURS AVAILABLE**



# **INTERIOR PRODUCTS**

# **CONTENTS**

**INTERIORS** 

Roomline

49

53

Architraves & Skirting

#### • No sanding, painting or treatment — ever!

- Glue-on fitting with standard building adhesives
- No maintenance just wipe clean
- Durable, scratch-resistant finish
- Integral low-voltage cable tidy solution
- Manufactured from recycled PVC-U for minimal environmental impact

## **ROOMLINE**

A range of high quality internal PVC-U products which are low-maintenance and offer great value

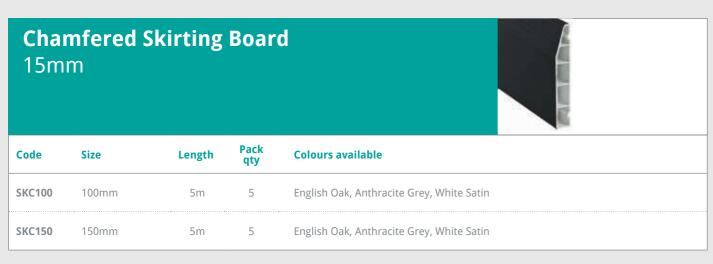


## **ROOMLINE**

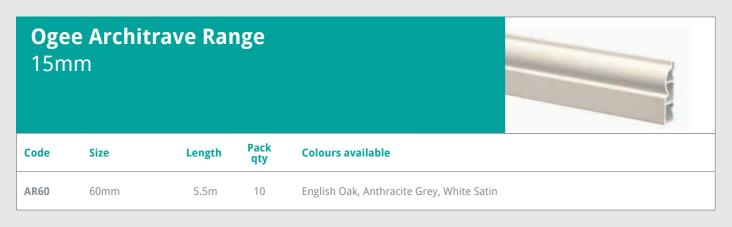
## **Ogee Skirting Board**



## **Chamfered Skirting Board**



## **Ogee Architrave**



## **Chamfered Architrave**



## **Ogee Skirting Board Accessories**





Code	Size	Description	Pack qty	Colours available
SK100CTEP2	100mm	90° External Corner	2	English Oak, Anthracite Grey, White Satin
SK100CTIP4	100mm	90º Internal Corner	4	English Oak, Anthracite Grey, White Satin
SK150CTEP2	150mm	90º External Corner	2	English Oak, Anthracite Grey, White Satin
SK150CTIP4	150mm	90º Internal Corner	4	English Oak, Anthracite Grey, White Satin
SK100J64	N/A	In-line Joint Moulding	10	White



## **Chamfered Skirting Board Accessories**

# 90 Degree Internal/External Corner Kit



Code	Size	Description	Pack qty	Colours available
SKC100CTEP2	100mm	90º External Corner	2	English Oak, Anthracite Grey, White Satin
SKC100CTIP4	100mm	90º Internal Corner	4	English Oak, Anthracite Grey, White Satin
SKC150CTEP2	150mm	90º External Corner	2	English Oak, Anthracite Grey, White Satin
SKC150CTIP4	150mm	90º Internal Corner	4	English Oak, Anthracite Grey, White Satin

## **Ogee Architrave Accessories**

DIY Door Kit (Single Door Kit) & 90 Degree Architrave Trim Kit





Code	Size	Description	Pack qty	Colours available
AR60SDK	N/A	Door Kit	2 x 2.25m Architrave Lengths	English Oak, Anthracite Grey, White Satin
			1 x 1m Architrave Length	
			1 x Pack of Mouldings	
			(Contains 4 x Internal Corner Pieces and 2 External Corner Trims)	
AR60K6	60mm	90° Trim Kit	4 x Internal Corner Pieces	English Oak, Anthracite Grey, White Satin
			2 x External Corner Trims	
AR60K60	60mm	90° Trim Kit	40 x Internal Corner Pieces	English Oak, Anthracite Grey, White Satin
			20 x External Corner Trims	

# ARCHITRAVES AND SKIRTING

Quick and easy to install – no need for nailing, sanding or painting

- Simple wipe-clean surfaces will retain good-as-new appearance
- Suitable for use around windows, floors and more
- Manufactured from lead-free calcium organic PVC-U compound – for minimal environmental impact
- Designed for low-maintenance, long-life performance



52 53

## **ARCHITRAVES**

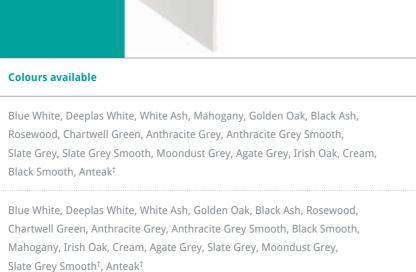
## **Castellated Architrave**

## **Castellated Architrave** 6mm Ideal for finishing interiors. **Pack** Code Size Length qty P1087 40mm 5m

5m

5m

10



Blue White, Deeplas White, White Ash, Golden Oak, Black Ash, Rosewood,

Irish Oak, Anteak<sup>†</sup>, Mahogany<sup>†</sup>, Chartwell Green<sup>†</sup>, Slate Grey<sup>†</sup>,

Slate Grey Smooth<sup>†</sup>, Moondust Grey<sup>†</sup>

Anthracite Grey, Anthracite Grey Smooth, Cream, Agate Grey, Black Smooth,

## Flatback Architrave

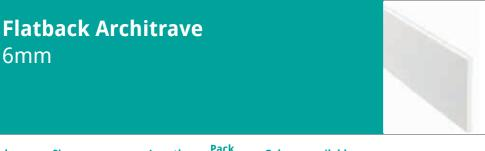
# **Flatback Architrave**

P1088

P1089

60mm

90mm

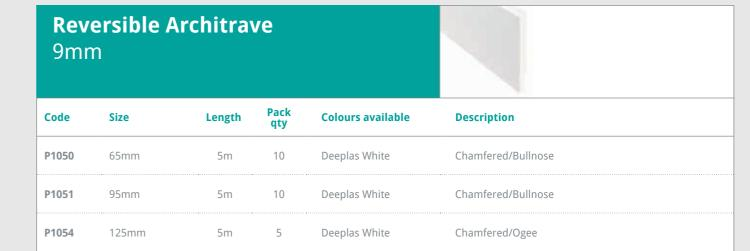


Code	Size	Length	Pack qty	Colours available
P1183	45mm	5m	10	Blue White, Deeplas White, Golden Oak, Rosewood, Anthracite Grey, Mahogany <sup>†</sup>
P1184	65mm	5m	10	Blue White, Deeplas White, Golden Oak, Rosewood, Anthracite Grey, Mahogany <sup>†</sup>
P1185	95mm	5m	10	Blue White, Deeplas White, Golden Oak, Rosewood, Anthracite Grey

## **Bullnose Architrave**

#### **Bullnose Architrave** 9mm Colours available Code Size Length qty P1047 10 Deeplas White 45mm 5m

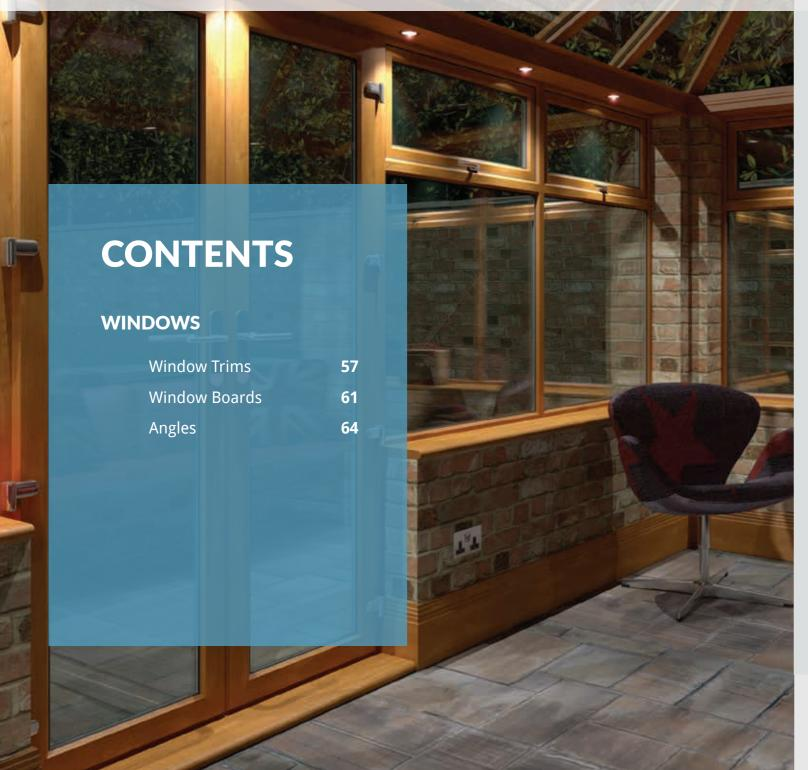
## **Reversible Architrave**





†Please note: This is a made-to-order colour





## **WINDOW TRIMS**

Precision-manufactured, easy-fit window trims

- Suitable for use around windows
- Robust components designed for long-life performance
- Manufactured from leadfree calcium organic PVC-U compound – for minimal environmental impact
- Improved sightlines that create a clean, quality finish
- Available in a choice of colours to suit all window profiles



## **WINDOW TRIMS**

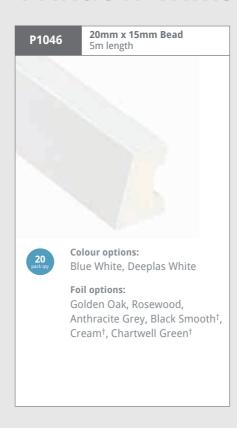
## **Window Trims**

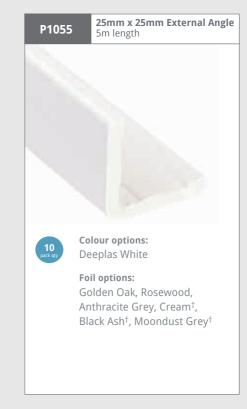


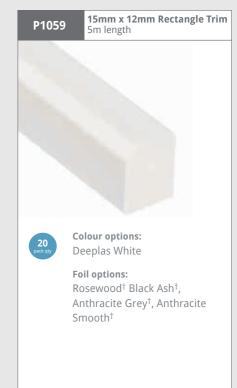


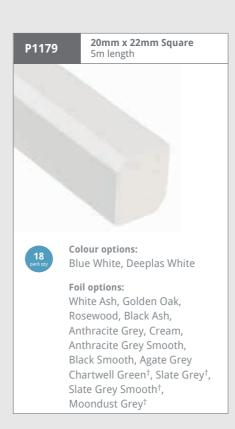


## **Window Trims**

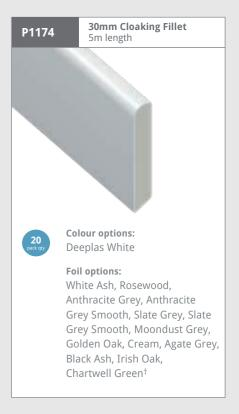












1124 -

ANTEAK

1013 -

**BLACK SMOOTH** 



## A modern conservatory for the 21st century

Our latest contemporary conservatory offer uses a combination of an exclusive pilaster system, a slimline roof system and a modern highline gutter to create a conservatory for the 21st century.

- New Pilaster design with Coastline or Ecoscape Cladding
- Slimline conservatory roof system allows spans of up to 5.5m
- Modern highline gutter designed for ease of installation
- Quotes and amends in under an hour
- Delivered to site in as little as 5 days

For more information on our contemporary conservatory range visit deeplas.co.uk.





## **WINDOW BOARDS**

Easy-to-handle boards make fitting quick and simple

- Long-life, hard-wearing laminate surface to protect against scratches, fading and water
- Robust, heavy-duty wood fibre laminate profile provides a rigid, sturdy base
- Window board base material made with wood fibres
- Easy-to-handle boards make fitting quick and simple
- Full range of colour-matched end caps and joiners for a high-quality installation and professional finish



60

## **WINDOW BOARDS**


## Windows Boards and Accessories

## **Laminated Windows Boards** 23mm


Code	Size	Pack qty	
WT150	150mm x 5m	1	
WT200	200mm x 5m	1	
WT225	225mm x 5m	1	
WT250	250mm x 5m	1	
Colour options: WH White, LO Light Oak, WO Golden Oak, RO Rosewood			




## Standard range colours available









LO -WH -LIGHT OAK WHITE

**GOLDEN OAK** 


**ROSEWOOD** 

## **Laminated Boards** 900m x 3m

Code	Colour	Pack qty
WT900LO3M	Light Oak	1
WT900RO3M	Rosewood	1
WT900WH3M	White	1
WT900WO3M	Golden Oak	1


## **Windows Boards** 23mm


Code	Size	Colour	Pack qty
WT250BC4.1M	250mm x 4.1m	Boston Concrete	1
WT250VM4.1M	250mm x 4.1m	Venato Marble	1
WT250AG4.1M	250mm x 4.1m	Anthracite Grey	1
WT250CIS4.1M	250mm x 4.1m	Cream Italian Slate	1
WT250GIS4.1M	250mm x 4.1m	Grey Italian Slate	1
WT250WPO4.1M	250mm x 4.1m	White Painted Oak	1
WT300WH5M	300mm x 4.1m	White	1
WT600WO3M	600mm x 3m	Golden Oak	1
WT600LO3M	600mm x 3m	Light Oak	1
WT600RO3M	600mm x 3m	Rosewood	1
WT600WH3M	600mm x 3m	White	1




## Designer range colours available













BOSTON CONCRETE VENATO MARBLE ANTHRACITE GREY

WPO -WHITE PAINTED

**GREY ITALIAN** SLATE

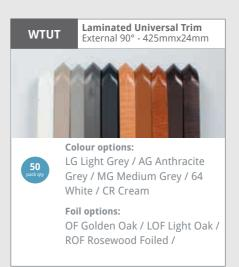
**CREAM ITALIAN** SLATE

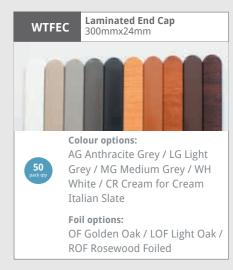
### 23mm laminated trim





Foil options: OF Golden Oak Foiled / LOF Light Oak Foiled / ROF Rosewood Foiled





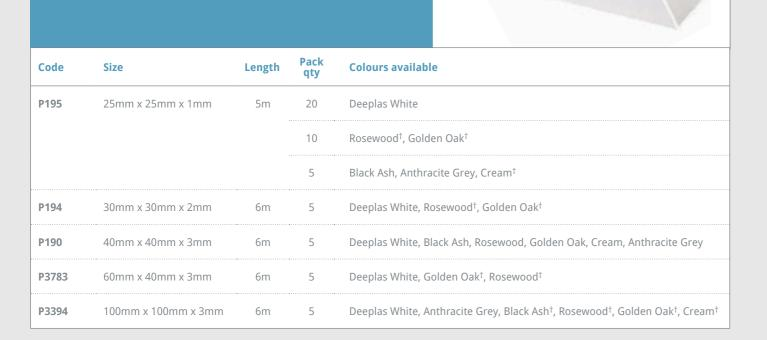
†Please note: This is a made-to-order colour

†Please note: This is a made-to-order colour

## **ANGLES**


## **Standard Angles**

## **Standard Angles**



## Variable Angles

## **Variable Angles**



Code	Size	Length	Pack qty	Colours available
P472	50mm x 1.8mm	6m	10	Deeplas White
P468	100mm x 1.8mm	6m	10	Deeplas White





Window cills are essential for offering structural support to your windows. Available in a range of colours and sizes, our cills are scratch, heat and moisture resistant.

Intelligent 150mm cill system

- The cill provides solutions to issues commonly found on site
- Allows flexibility to create larger sizes
- Accommodates project tolerance discrepancies through the use of cill extender and frame extension trims



For more information on our external window cills range


visit: deeplas.co.uk

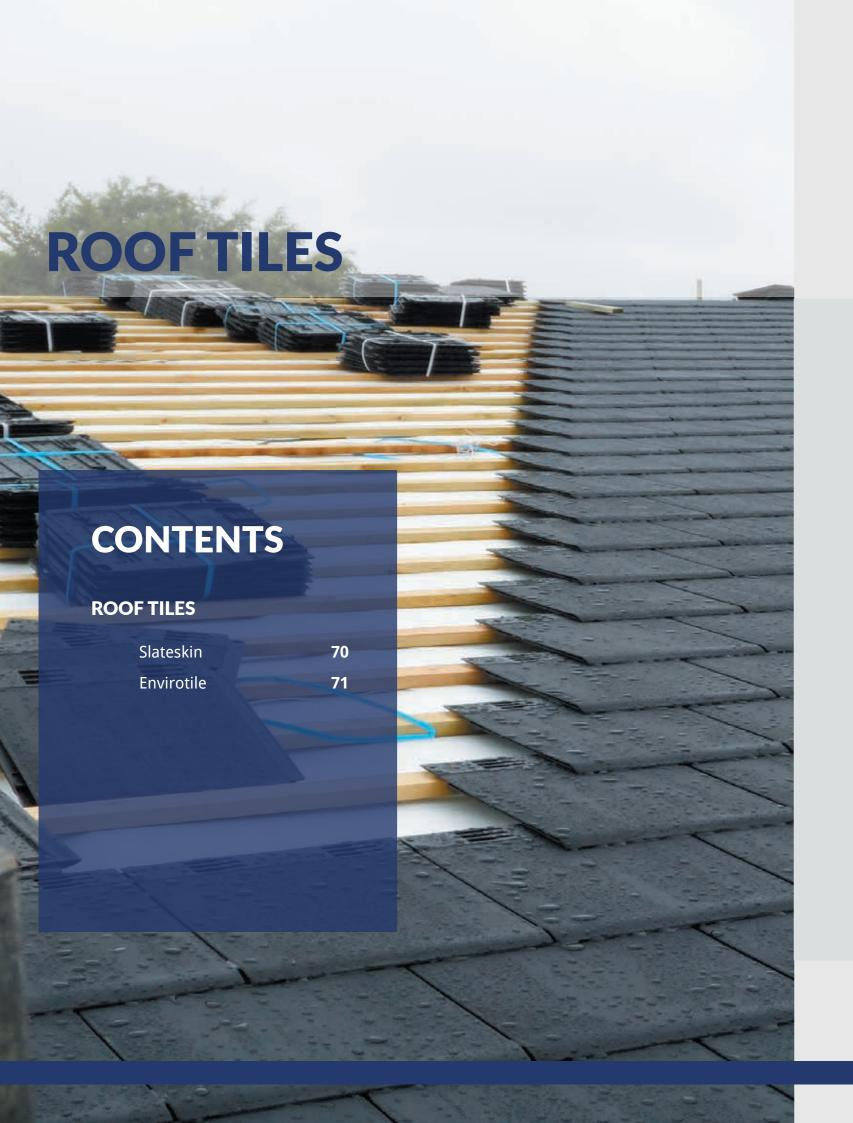
# **INTERNAL PANELS**

Transform your home with our range of Internal panels –

Offering stylish, waterproof and easy to install alternatives to traditional ceramic tiles.







## **ROOF TILES**

High-quality rainwater systems, ideal for small and large scale projects

- These roof tiles are ideal for use with the Equinox warm roof system for conservatories, or can be used on other structures, such as lean-tos, garages, sheds and garden rooms
- Sheet tiling systems allow you to fit a realistic slate-effect, water-resistant system to conservatory roofs in around 50% less time
- Suitable for roof projects with a 5° to 35° pitch



## **SLATESKIN TILE SHEETS**

# SLATESKIN - NO COMPROMISE ON BUILD QUALITY

UP TO 50% FASTER TO INSTALL THAN AUTHENTIC CONSERVATORY TILING METHODS

**EASY-FIT SHEET SYSTEM** 

PRECISION-ENGINEERED FOR ENHANCED PERFORMANCE

25 YEAR GUARANTEE FOR PEACE OF MIND

## **Slateskin Tile Sheet** Available in 6m, 4m or 2m wide

 Code
 Size
 Length
 Pack qty
 Colours available

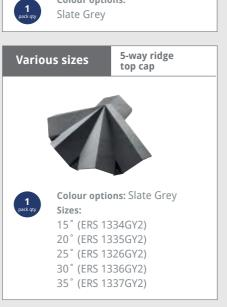
 ERS 1340
 Seen face 580mm x 640mm deep
 6m (ERS 1340GY2-6M) 4m (ERS 1340GY2-4M) 5late Grey
 1

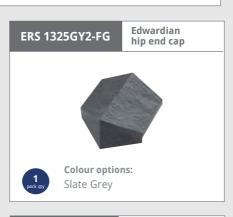
 2m (ERS 1340GY2-2M)
 2m (ERS 1340GY2-2M)
 Slate Grey

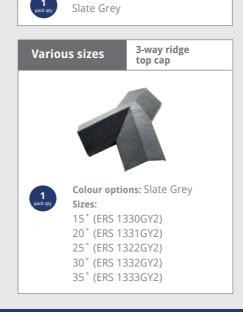












## **ENVIROTILE ROOF TILES**

# ENVIROTILE - SUSTAINABLE ROOF TILING SYSTEM

ONLY 20% OF THE WEIGHT OF CONCRETE TILES REDUCES CARRY LOADS

MORE SECURE WITH UNIQUE FITTING SYSTEM

MADE FROM 75% RECYCLED MATERIALS

40 YEAR GUARANTEE FOR PEACE OF MIND

## **Envirotile slate**





Colour options: Various

Slate Grey ENVSLGEPSG

Dark Brown ENVSLGEPBR

Anthracite Grey ENVSLGEPBK

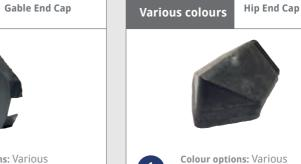
Size: L:28mmxW:325mmxH:178mm

**Various colours** 



Colour options: Various
Size: L:365mmxW:630mmxD:11mm
Slate Grey ENVSLDSG
Dark Brown ENVSLDBR
Anthracite Grey ENVSLDBK





Colour options: Various
Size: L:180mmxW:165mmxH:90mm
Slate Grey ENVSLHECSG
Dark Brown ENVSLHECBR
Anthracite Grey ENVSLHECBK



Slate Grey ENVSLRACSG

Dark Brown ENVSLRACBR

Anthracite Grey ENVSLRACBK

70

## **ENVIROTILE ROOF TILES**

## **Envirotile slate**





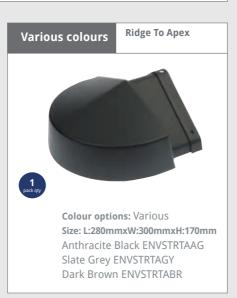
## **Envirotile standard**








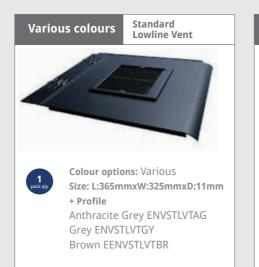


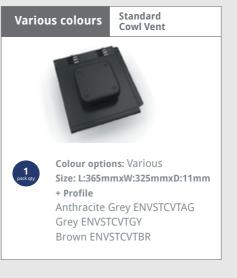







## Envirotile slate/standard components













Anthracite Grey ENVDVBAG

Brown ENVDVBBR

**Various colours** 



72

## **ENVIROTILE ROOF TILES**



















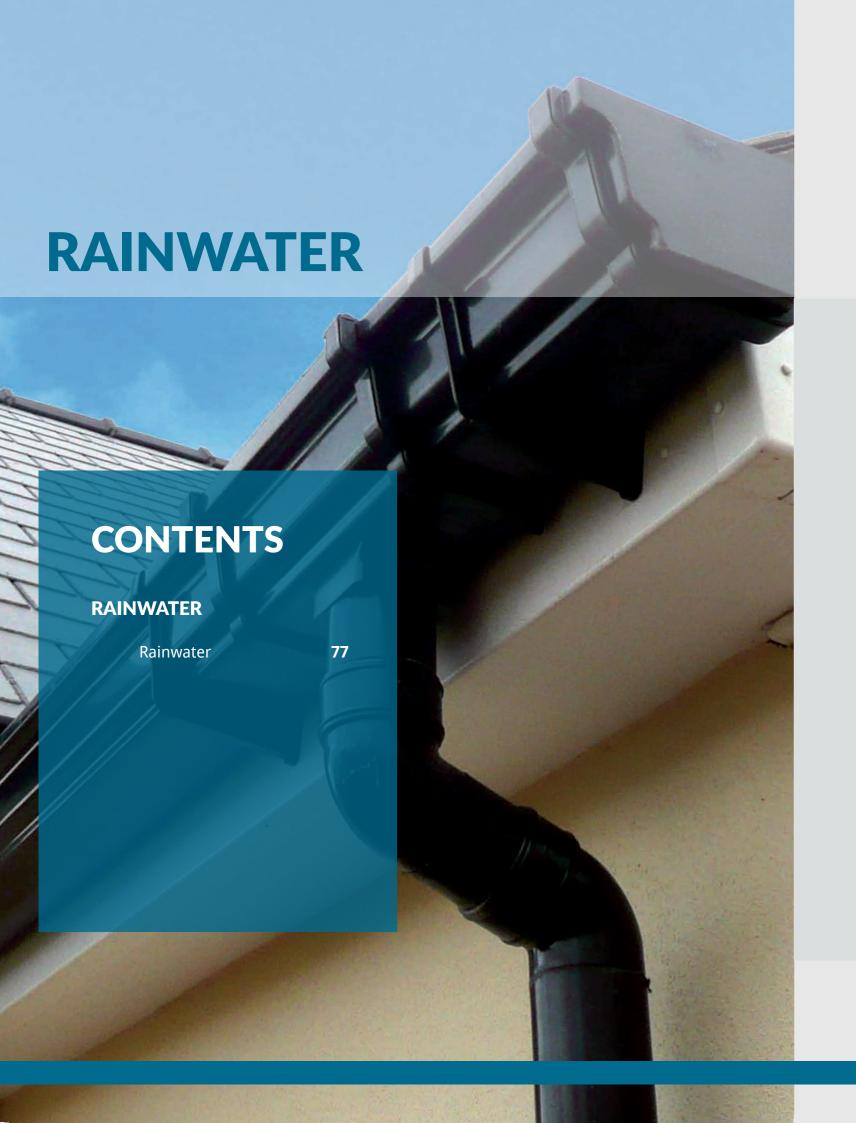


ENVFIXINGPACK Ridge/Hip Fixing Pack Inc Screws

Size: 90mm
Pack contents: 1 x bracket 6 x screws







## **RAINWATER**

High-quality rainwater systems, ideal for small and large scale projects

- Suitable for both domestic and commercial applications, we offer a range of guttering options
- High-capacity gutters and downpipes available, suited for larger commercial buildings



## Square-Line Rainwater System – 114 x 59mm

### **Square-Line Rainwater System (114mm)**

The square-line rainwater system has an easy clip design with rounded ends to ensure simple installation. The system is suited to residential applications, and is compatible with many other existing systems.

	Description	Pack qty	WH White	BK Black	BN Brown	Colour CB Clay Brown	A Anthracite Grey	GR Grey	GLV Galvanised
	2m Gutter	5	•	•	†	†	•	-	-
	4m Gutter	5	•	•	†	†	•	-	-
	Union Bracket	30	•	•	†	t	•	-	-
	90° Angle	20	•	•	†	†	•	-	-
	135° Angle	20	•	•	†	t	•	-	-
	Fascia Bracket	100	•	•	†	t	•	-	-
	External Stop End	20	•	•	†	t	•	-	-
	Internal Stop End	20	•	•	†	†	•	-	-
-	Top Hung Fascia Bracket	50	•	•	†	†	•	-	-
	Running Outlet	20	•	•	†	†	•	-	-
	Stop End Outlet	20	•	•	†	t	•	-	-

## Half-Round Rainwater System – 114 x 51mm

### Half-Round Rainwater System (114mm)

The half-round rainwater system has an easy-clip design with rounded ends ensuring simple installation. The system is suited to residential applications, and is compatible with many other existing systems

	Description	Pack qty	WH White	BK Black	BN Brown	Colours CB Clay Brown	A Anthracite Grey	GR Grey	GLV Galvanised
	2m Gutter	5	•	•	†	-	•	t	-
	4m Gutter	5	•	•	†	-	•	†	-
<b>\$</b>	Union Bracket	30	•	•	†	-	•	†	-
	90° Angle	20	•	•	†	-	•	†	-
	135° Angle	20	•	•	†	-	•	†	-
	Fascia Bracket	100	•	•	†	-	•	†	-
	External Stop End	20	•	•	†	-	•	†	-
	Internal Stop End	20	•	•	†	-	•	†	-
	Running Outlet	20	•	•	†	-	•	†	-
	Stop End Outlet	20	•	•	†	-	•	Ť	-

<sup>\*</sup> Please note: Pack quantities on grey will vary

† Made To Order • Colour In Stock - Colour Not Available † Made To Order • Colour In Stock - Colour Not Available

<del>- 78</del>

## Ogee Rainwater System (128mm)

#### **Ogee Rainwater System (128mm)**

This system is ideal for use on larger residential buildings, smaller commercial premises and conservatory roof applications, as the system is sturdier due to the thick gutter extrusion.

	Description	Pack qty	WH White	BK Black	BN Brown	Colour CB Clay Brown	<b>s</b> A Anthracite Grey	GR Grey	GLV Galvanised
	4m Gutter	5	•	•	†	†	-	-	-
V	External Angle 90°	10	•	•	Ť	t	-	-	-
	External Angle 135°	10	•	•	Ť	t	-	-	-
	Internal Angle 90°	10	•	•	Ť	t	-	-	-
	External Angle 150°	10	•	•	†	†	-	-	-
	Internal Angle 135°	10	•	•	†	†	-	-	-
	Running Outlet	10	•	•	†	†	-	-	-
	Stop End Outlet RH	10	•	•	†	†	-	-	-
<b>\( \)</b>	Stop End Outlet LH	10	•	•	Ť	t	-	-	-
Ü	Union Bracket	10	•	•	†	†	-	-	-

## Ogee Rainwater System (128mm)

#### Ogee Rainwater System (128mm) Continued

This system is ideal for use on larger residential buildings, smaller commercial premises and conservatory roof applications, as the system is sturdier due to the thick gutter extrusion.

		Description	Pack	WH	ВК	BN	Colour: CB Clay	A Anthracite	GR	GLV
	^		qty	White	Black	Brown	Brown	Grey	Grey	Galvanised
conn to so	nects uuare	UP TO SQ Adaptor LH	1	•	•	†	†	-	-	-
conn to so	ness ware	UP TO SQ Adaptor RH	1	•	•	†	†	-	-	-
conr to I		UP TO HR Adaptor LH	1	•	•	†	†	-	-	-
conr		UP TO HR Adaptor RH	1	•	•	†	†	-	-	-
		Fascia Bracket	25	•	•	†	†	-	-	-
		Top Hung Fascia Bracket	25	•	•	†	†	-	-	-
		External Stop End RH	10	•	•	†	†	-	-	-
		External Stop End LH	10	•	•	†	t	-	-	-

† Made To Order • Colour In Stock - Colour Not Available † Made To Order • Colour In Stock - Colour Not Available

## **Deep Flow Rainwater System (114mm)**

#### **Deep Flow Rainwater System (114mm)**

This system is ideal for properties with large roof areas such as terraced / community housing and light commercial buildings.

	Description	Pack	VAZIT	DV	DN	Colours		CD	CIV
	Description	qty	White	BK Black	BN Brown	Brown	A Anthracite Grey	GR Grey	GLV Galvanised
	4m Gutter	5	•	•	†	-	•	-	-
1)	Union Bracket	10	•	•	†	-	•	-	-
	Fascia Bracket	40	•	•	†	-	•	-	-
47	Running Outlet	10	•	•	†	-	•	-	-
	90° Angle	10	•	•	†	-	•	-	-
	135° Angle	10	•	•	†	-	•	-	-
J	External Stop End	10	•	•	†	-	•	-	-
	Internal Stop End	10	•	•	t	-	•	-	-

<sup>\*</sup> Please note: Pack quantities on grey will vary

## **Square Rainwater System (65mm)**

#### **Square Rainwater System (65mm)**

The square line downpipe has an easy to clip design with rounded ends to ensure simple installation. The system is suited to residential application and is compatible with many other existing systems.

	Colours									
	Description	Pack qty	WH White	BK Black	BN Brown	CB Clay Brown	A Anthracite Grey	GR Grey	GLV Galvanised	
	2.5m Pipe	5	•	•	†	†	•	-	-	
	4m Pipe	5	•	•	†	†	•	-	-	
	5.5m Pipe	5	•	•	†	†	•	-	-	
	90° Bend	30	•	•	†	†	•	-	-	
<b>\$</b>	112° Offset Bend	30	•	•	†	†	•	-	-	
	Shoe	30	•	•	†	†	•	-	-	
	Pipe Socket	10	•	•	†	†	•	-	-	
	112º Branch	10	•	•	†	†	•	-	-	
	Pipe Clip	100	•	•	†	†	•	-	-	
<	Pipe Clip (Flush)	100	•	•	†	•	•	-	-	
	Single Fix Downpipe Clip	40	•	•	†	•	•	-	-	

† Made To Order • Colour In Stock - Colour Not Available † Made To Order • Colour In Stock - Colour Not Available

## Round Downpipe Rainwater System (68mm)

#### Round Downpipe Rainwater System (68mm)

The round downpipe has an easy to clip design with rounded ends ensuring simple installation. The system is suited to residential applications and is compatible with other existing systems.

	Description	Pack qty	WH White	BK Black	BN Brown	Colours CB Clay Brown	s A Anthracite Grey	GR Grey	GLV Galvanised
	2.5m Pipe	5	•	•	†	†	•	†	-
	4m Pipe	5	•	•	†	t	•	†	-
	5.5m Pipe	5	•	•	†	†	•	†	-
8	90° Bend	30	•	•	†	†	•	†	-
	112° Bend	30	•	•	†	†	•	†	-
	Shoe	30	•	•	†	†	•	†	-
	Pipe Socket	10	•	•	†	†	•	†	-
b	112° Branch	10	•	•	†	†	•	†	-
<b>√</b> 5	Pipe Clip	100	•	•	†	†	•	†	-
6	Single Fix Downpipe Clip	40	•	•	†	†	•	†	-

<sup>\*</sup> Please note: Pack quantities on grey will vary

## **Adaptors**

Adaptors									
						Colour			
	Description	Pack qty	WH White	BK Black	BN Brown	CB Clay Brown	A Anthracite Grey	GR Grey	GLV Galvanised
	Round Cast to Round PVC-U Adaptor	10	•	•	†	†	-	-	-
	Round to Ogee Adaptor LH	10	•	•	†	†	-	-	-
The same of the sa	Round to Ogee Adaptor RH	10	•	•	Ť	†	-	-	-
	Square to Round Adaptor	10	•	•	Ť	†	-	-	-
	Square to Round Pipe	10	•	•	Ť	t	-	-	-
	Square to Ogee Adaptor LH (Not suitable for Universal Plus)	10	•	•	†	Ť	-	-	-
	Square to Ogee Adaptor RH (Not suitable for Universal Plus)	10	•	•	†	t	-	-	-

† Made To Order • Colour In Stock - Colour Not Available † Made To Order • Colour In Stock - Colour Not Available

## **Brackets & Accessories**

#### **Brackets & Accessories**

The system is suited to residential application and is compatible with many other existing systems.

		Colours								
	Description	Pack qty	WH White	BK Black	BN Brown	CB Clay Brown	A Anthracite Grey	GR Grey	GLV Galvanised	
100	Top Fix Rafter Bracket - Adjustable	10	-	-	-	-	-	-	•	
	Slide Fix Rafter Bracket - Adjustable	10	-	-	-	-	-	-	•	
	Hopper	5	•	•	Ť	Ť	•	†	-	
	Adjustable Offset Bend	5	•	•	Ť	-	-	†	-	
A STATE OF THE STA	Balloon Guard	10	-	•	-	-	-	-	-	
	Gutter Guard 10 x 500mm lengths (Sold in packs of 10 lengths)	10	-	•	-	-	-	-	-	

<sup>\*</sup> Please note: Pack quantities on grey will vary

## Commercial Rainwater System (150mm)

#### **Commercial Rainwater System (150mm)**

Designed to handle large volumes of water with ease, as the outlet design encourages a vortex effect for greater water flow down the pipe. The Commercial system is suited to commercial or large domestic housing projects.


	Colours								
	Description	Pack qty	WH White	BK Black	BN Brown	CB Clay Brown	A Anthracite Grey	GR Grey	GLV Galvanised
	4m Gutter	1	-	•	-	-	-	-	-
	90° Angle	1	-	•	-	-	-	-	-
	External Stop End	1	-	•	-	-	-	-	-
	Internal Stop End	1	-	•	-	-	-	-	-
G	Fascia Bracket	10	-	•	-	-	-	-	-
1	Running Outlet	1	-	•	-	-	-	-	-
	Union Bracket	1	-	•	-	-	-	-	-

† Made To Order • Colour In Stock - Colour Not Available † Made To Order • Colour In Stock - Colour Not Available

## **RAINWATER**

## Commercial Rainwater System (150mm) Continued

Commercial Rainwater System (150mm) Continued									
	Description	Pack qty	WH White	BK Black	BN Brown	Colour CB Clay Brown	<b>s</b> A Anthracite Grey	GR Grey	GLV Galvanised
	3m Plain End Pipe	2	-		-	-	-	-	-
Q.	3m Socket-ended Pipe	2	-	•	-	-	-	-	-
	135° Offset Bend Top	1	-	•	-	-	-	-	-
7	135° Offset Bend Bottom	1	-	•	-	-	-	-	-
8	Shoe	1	-	•	-	-	-	-	-
6	Pipe Clip	1	-	•	-	-	-	-	-
	Hopper	1	-	•	-	-	-	-	-



Discover the UK's highest quality range of calcium organic PVC-U roofline products.

The right choice of quality PVC-U fascias and soffits can be the element that brings a build together, keeps a structure looking good - and helps a roofline stay protected for decades to come.

- Available in a variety of colours and woodgrain finishes
- Sharp 90-degree angle at all edges creating a neat finish
- BBA and CSTB certified




For more information on our roofline range

visit: deeplas.co.uk

† Made To Order • Colour In Stock - Colour Not Available

88



Composite balustrades and railings complete any hollow decking project in style. High quality and durable, you can choose to match the decking colour or create a contrast with five colour options.

Available to order as a kit or as individual components. Composite balustrades and railings are sturdy and simple to install to any decking area, garden, outdoor space or holiday home.

#### **BENEFITS OF BALUSTRADE**



20 year guarantee



Strong and safe



Quick and easy



Low maintenance



Easy to clean



No painting

#### **Warranty Details Balustrades**

Deeplas Balustrades are covered by a twenty (20) year warranty against warping, cracking, splitting, rotting and fungal decay caused by manufacturing defects, when subject to normal use. For the full terms and conditions of this warranty please ask our Customer Care Team for further documentation.



For more information on our ballustrade range visit deeplas.co.uk

Composite hollow decking is perfect for gardens, patios, pool areas and holiday homes. Its recycled wood polymer construction makes composite wood so much more durable than timber. Composite wood

has added resistance to damage from a variety of the common threats to the appearance of decking; whether that be bicycles, barbecues, party-goers, paddling pools or garden furniture.

#### BENEFITS OF COMPOSITE HOLLOW DECKING



20 year guarantee



ntee Natural look



Durable and long lasting




Slip resistant



No painting or staining



Seamless installation with hidden fixings



For more information on our composite decking range visit deeplas.co.uk



Oasis verandas come in two options. The glass veranda has a glazed roof, and the polycarbonate veranda has a polycarbonate roof with four colour options. In addition, you can choose from three frame colours and two types of leg, guttering and footplate. And you can choose to have it installed with one side attached to your house, or freestanding, away from the house.

They're available in three widths and five depths, ranging from our smallest at  $4.06 \times 2.50 \text{m}$ , to our largest at  $6.06 \times 6 \text{m}$ .

All our verandas have an aluminium frame in a choice of three colours: white textures, cream white or grey textured.

## INTERESTED IN BECOMING A PREMIUM ROOFLINE INSTALLER?

### **FIND OUT MORE**





# Deeplas invites quality installers to become accredited installers

They must attend a training session at the dedicated Deeplas training centre, where they are shown how to fit our premium PVC-U products to exacting Deeplas standards.

After successfully completing the training, installers are awarded their accreditation, along with supporting marketing materials and samples.

If you require more information about our products or training facilities call our hotline on

0800 988 7305

For more information on our verandas range visit deeplas.co.uk

a deepl

INSTALLATION GUIDE COMPOSITE DECKING

#### **TRADE GUIDES**



**Roof Tiles** Trade Guide Code: DE0047

**DOWNLOAD ONLY** 

Cladding Trade Guide



Code: DE00049 **DOWNLOAD ONLY** 



**Outdoor Living** Brochure Code: DE00001



Conservatories, Skylights Brochure

Code: DE00063

#### **PRICE LIST**



Skypod

price list

Code: 83410

Equinox

price list

Code: 83510







Oasis price list

Code: DE00058

Garden Rooms price list

Code: DE00018

#### **LEAFLETS**



Installer Scheme Leaflet

Code: 83440

#### **INSTALLATION GUIDES**







depla

**Digital download** 



Composite Decking

**Digital download** 

Balustrade

🐧 deepla

COMPOSITE BALUSTRADE INSTALLATION GUIDE



**Digital download** 

a deepla

INSTALLATION GUIDE



deepla

Kyube Plus Garden Room Installation Guide

**Digital download** 







Deluxe Pergola Installation Guide

**Digital download** 



Glass Veranda Installation Guide

**Digital download** 



Polycarbonate Veranda Installation Guide

**Digital download** 



Coastline Cladding Installation Guide





Equinox Installation Guide





Roomline Installation Guide Digital download

Installation Guide **Digital download** 

Composite Fencing



Embossed **Cladding Systems** Installation Guide

**Digital download** 



Cladding Installation Guide

**Digital download** 



Decking Installation Guide

**Digital download** 



Twinson Premium Twinson Composite Luma Flat Rooflight Installation Guide

**Digital download** 

**--** 94

## **COLOUR OPTIONS**



#### **COASTLINE CLADDING RANGE ONLY**









0003 -



LIGHT GREY



0015 -

LIGHT IVORY

GY1 -ANTHRACITE

TP -

**TAUPE** 

GY3 -

MOONDUST PIGEON BLUE

PB -





**DEEPLAS** 

WHITE



0090 -

**PEARL GREY** 

OW -SG -SOFT GREEN OYSTER WHITE



MOCHA



0088 -

SAND



0096 -**CREAM** 

**SLATE GREY** 

#### **WINDOW BOARDS**



WHITE

**VENATO** 

MARBLE

AG -

**ANTHRACITE** 

**GREY** 



WPO -

WHITE

PAINTED OAK







**BOSTON** 

CONCRETE

CIS -

**CREAM** 

ITALIAN SLATE





WHITE



ANTHRACITE GREY

### **ROOMLINE**











WHITE



**BLACK** 







**BROWN** 





**ANTHRACITE GREY GREY** 


GIS -

**GREY ITALIAN** 

SLATE

**BROWN** 

## **ACCREDITATIONS**



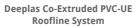
This Product Guide supersedes all previous issues. We reserve the right to amend specification prices at any time without prior notice.

It is not our policy to accept returned goods. However, in exceptional circumstances we may consider acceptance but this must be pre-arranged and will in all cases attract a handling charge of 25%. The Customer will be liable for the full amount in the event of a cancellation of the order.

Due to our policy of consistent improvement, all drawings, photographs and technical details are subject to change without notice. The profiles and colours shown may differ slightly in shape, scale and/or colour.

## **ACCREDITATIONS**







Coastline Composite Cladding



Deeplas Co-Extruded PVC-UE Cladding System







### **GUARANTEES**

White Deeplas building products are guaranteed for up to a maximum of 20-years.

White - for a period of 20-years from the date of original purchase, PVC-UE cellular profiles (series Deeplas®) shall not crack, swell or corrode;

**Foiled** - for a period of 10-years from the date of original purchase, the foil of PVC-UE cellular profiles (series Deeplas®) being exposed in climatological conditions corresponding to the UK and Ireland, will remain almost unchanged it being understood that the contrast corresponding to scale 4 on the grey scale according to ISO 105/A03 is not exceeded. A guarantee of 10-years for

foiled profile is available on request. Please visit the Deeplas website for further information. The aforementioned guarantees are only valid if the product has been handled and installed in accordance with the specifications detailed within the Technical Application Guidelines booklet.

Non-compliance of these recommendations invalidates any Deeplas warranty.






## FULL PRODUCT RANGE































#### **Customer service**

If you need any assistance, please call the Customer Services team on **0800 988 7307** or visit **deeplas.co.uk**